# BINGHATTI HAVEN

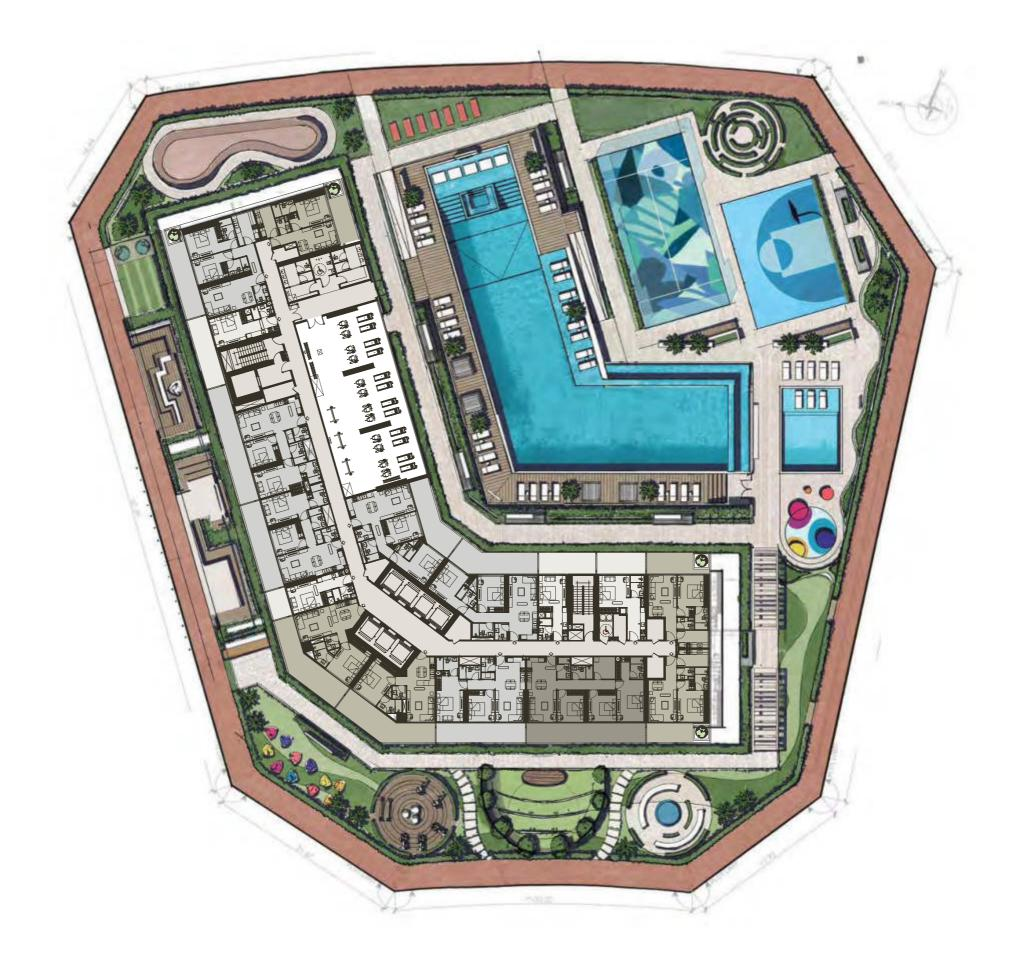
# TYPICAL FLOOR PLAN 1ST FLOOR

STUDIO	
AVERAGE AREA WITHOUT BALCONY	300 - 380 ft²
AVERAGE AREA WITH BALCONY	385 - 551 ft²

1 BEDROOM		
AVERAGE AREA WITHOUT BALCONY	585 - 658 ft²	
AVERAGE AREA WITH BALCONY	774 - 975 ft²	

2 BEDROOM	
AVERAGE AREA WITHOUT BALCONY	903 - 988 ft²
AVERAGE AREA WITH BALCONY	1137 -1378 ft²

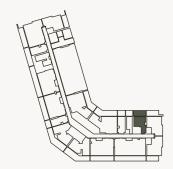
3 BEDROOM	
AVERAGE AREA WITHOUT BALCONY	1218 ft²
AVERAGE AREA WITH BALCONY	1557 - 1609 ft <sup>2</sup>



**STUDIO** 

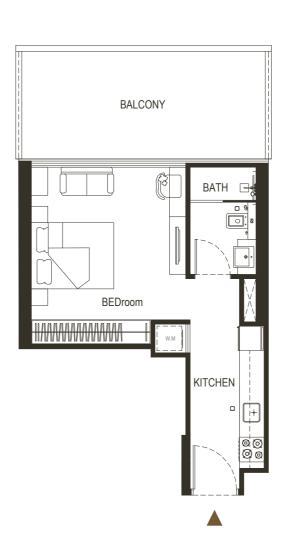
TYPE - 1

TYPE - 2



AREA	SQ.M	SQ.FT
SUITE AREA	35.35 m <sup>2</sup>	380 ft²
BALCONY AREA	26.21 m <sup>2</sup>	282.12 ft <sup>2</sup>
TOTAL UNIT AREA	61.56 m <sup>2</sup>	662.62 ft <sup>2</sup>

FLAT DESIGN COMPONENTS		
BATH	4 m²	
STUDIO	17 m²	
LAUNDRY	1 m²	
KITCHEN	7 m²	

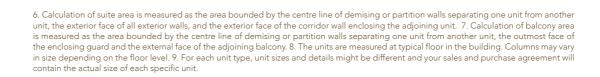


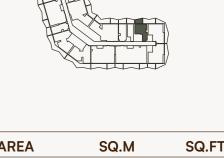
Disclaimer: 1. All stated dimensions and services whether in relation to the building, common areas or individual units are subject to

government and local authority approvals. Final dimensions and services will be stated in your sales and purchase agreement 2. All room dimensions are measured to structural elements and exclude wall finishes and construction tolerances. 3. All dimensions have been provided

by our consultant architects. 4. All materials, dimensions and drawings are approximate. Information is subject to change without notice. 5. Actual suite area may vary from the stated area. Drawings are not to scale. The Developer reserves the right to make any revisions whatsoever including for aesthetic purposes.



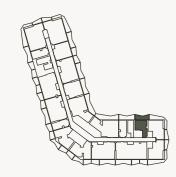




AREA	SQ.M	SQ.FT
SUITE AREA	35.18 m <sup>2</sup>	378.67 ft <sup>2</sup>
BALCONY AREA	16.03 m <sup>2</sup>	172.55 ft <sup>2</sup>
TOTAL UNIT AREA	51.21 m <sup>2</sup>	551.21 ft <sup>2</sup>

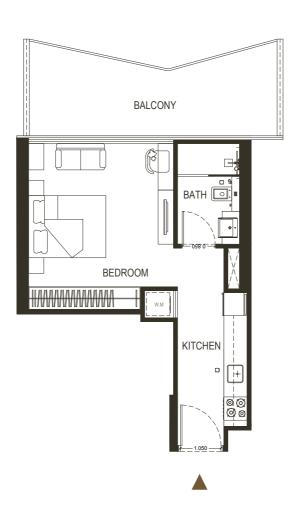
FLAT DESIGN COMPONENTS		
BATH	4 m <sup>2</sup>	
STUDIO	17 m <sup>2</sup>	
LAUNDRY	1 m²	
KITCHEN	7 m²	

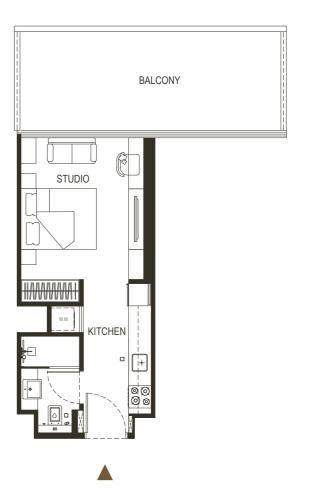
#### STUDIO TYPE - 3



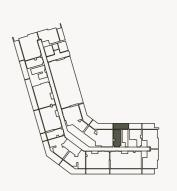
AREA	SQ.M	SQ.FT
SUITE AREA	35.24 m <sup>2</sup>	379.32 ft <sup>2</sup>
BALCONY AREA	14.47 m <sup>2</sup>	155.75 ft²
TOTAL UNIT AREA	49.71 m <sup>2</sup>	535.07 ft <sup>2</sup>

FLAT DESIGN COMPONENTS		
BATH	4 m <sup>2</sup>	
STUDIO	17 m²	
LAUNDRY	1 m²	
KITCHEN	7 m²	





Disclaimer: 1. All stated dimensions and services whether in relation to the building, common areas or individual units are subject to government and local authority approvals. Final dimensions and services will be stated in your sales and purchase agreement 2. All room dimensions are measured to structural elements and exclude wall finishes and construction tolerances. 3. All dimensions have been provided by our consultant architects. 4. All materials, dimensions and drawings are approximate. Information is subject to change without notice. 5. Actual suite area may vary from the stated area. Drawings are not to scale. The Developer reserves the right to make any revisions whatsoever including for aesthetic purposes.



AREA	SQ.M	SQ.FT
SUITE AREA	29.05 m <sup>2</sup>	312.69 ft <sup>2</sup>
BALCONY AREA	10.07 m <sup>2</sup>	108.39 ft <sup>2</sup>
TOTAL UNIT AREA	39.12 m <sup>2</sup>	421.08 ft <sup>2</sup>

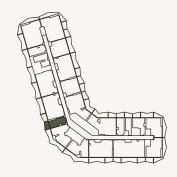
FLAT DESIGN COMPONENTS		
BATH	4 m²	
STUDIO	13 m²	
LAUNDRY	1 m²	
KITCHEN	$7  \text{m}^2$	

#### FLOOR PLAN

#### **STUDIO**

TYPE - 6

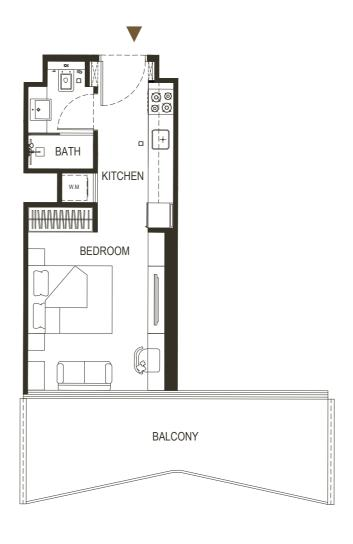
#### STUDIO TYPE - 5

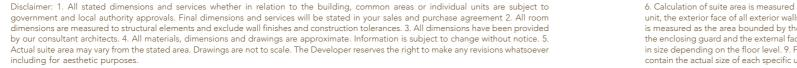


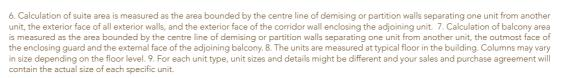
AREA	SQ.M	SQ.FT
SUITE AREA	27.91 m <sup>2</sup>	300.42 ft <sup>2</sup>
BALCONY AREA	7.93 m <sup>2</sup>	85.36 ft <sup>2</sup>
TOTAL UNIT AREA	35.84 m <sup>2</sup>	385.78 ft <sup>2</sup>

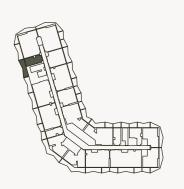
FLAT DESIGN COMPONENTS		
BATH	4 m²	
STUDIO	13 m <sup>2</sup>	
LAUNDRY	l m²	
KITCHEN	$7  \text{m}^2$	







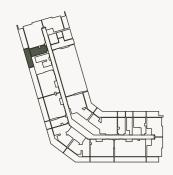




AREA	SQ.M	SQ.FT
SUITE AREA	30.21 m <sup>2</sup>	325.17 ft <sup>2</sup>
BALCONY AREA	19.01 m <sup>2</sup>	204.62 ft <sup>2</sup>
TOTAL UNIT AREA	49.22 m <sup>2</sup>	529.79 ft <sup>2</sup>

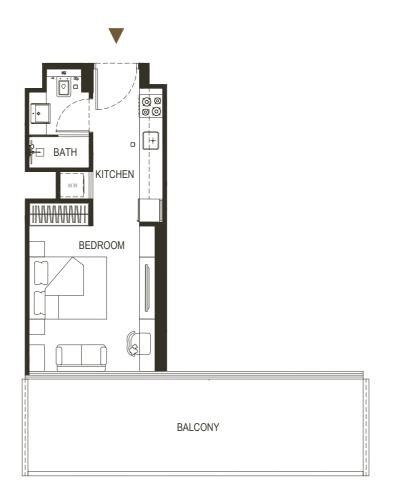
FLAT DESIGN COMPONENTS			
BATH	4 m <sup>2</sup>		
STUDIO	13 m²		
LAUNDRY	1 m²		
KITCHEN	$7 \text{ m}^2$		

# STUDIO TYPE - 7



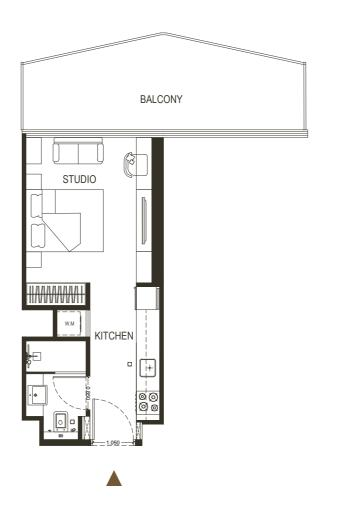
AREA	SQ.M	SQ.FT
SUITE AREA	30.21 m <sup>2</sup>	325.17 ft <sup>2</sup>
BALCONY AREA	18.12 m <sup>2</sup>	195.04 ft <sup>2</sup>
TOTAL UNIT AREA	48.33 m <sup>2</sup>	520.21 ft <sup>2</sup>

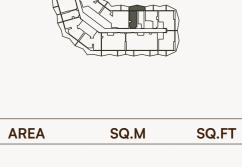
FLAT DESIGN COMPONENTS		
4 m <sup>2</sup>		
13 m²		
1 m²		
$7 \text{ m}^2$		



Disclaimer: 1. All stated dimensions and services whether in relation to the building, common areas or individual units are subject to

government and local authority approvals. Final dimensions and services will be stated in your sales and purchase agreement 2. All room dimensions are measured to structural elements and exclude wall finishes and construction tolerances. 3. All dimensions have been provided by our consultant architects. 4. All materials, dimensions and drawings are approximate. Information is subject to change without notice. 5. Actual suite area may vary from the stated area. Drawings are not to scale. The Developer reserves the right to make any revisions whatsoever including for aesthetic purposes.





SUITE AREA	28.92 m <sup>2</sup>	311.29 ft <sup>2</sup>
BALCONY AREA	8,02 m <sup>2</sup>	86.32 ft <sup>2</sup>
TOTAL UNIT AREA	36.94m <sup>2</sup>	397.61 ft <sup>2</sup>

FLAT DESIGN COMPONENTS		
BATH	4 m <sup>2</sup>	
STUDIO	13 m²	
LAUNDRY	1 m²	
KITCHEN	$7 \text{ m}^2$	

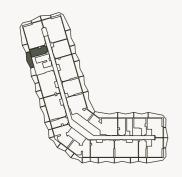
**AREA** 

SUITE AREA

BALCONY AREA

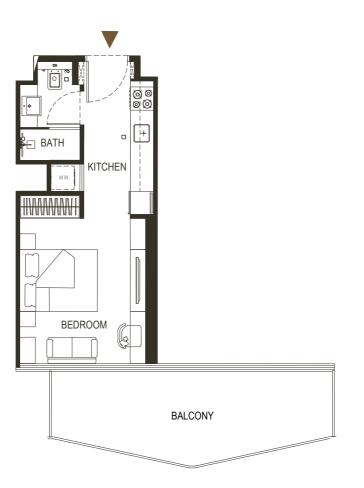
TOTAL UNIT AREA

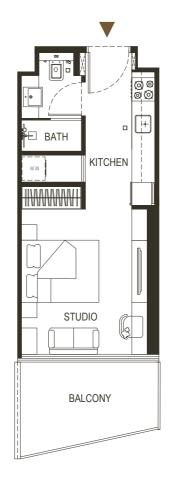
# STUDIO TYPE - 9



AREA	SQ.M	SQ.FT
SUITE AREA	30.21 m <sup>2</sup>	325.17 ft <sup>2</sup>
BALCONY AREA	18.64 m <sup>2</sup>	200.63 ft <sup>2</sup>
TOTAL UNIT AREA	48.85 m <sup>2</sup>	525.81 ft <sup>2</sup>

FLAT DESIGN COMPONENTS		
4 m <sup>2</sup>		
13 m²		
1 m²		
$7  \text{m}^2$		





FLAT DESIGN COMPONENTS		ITS		
BATH				4 m <sup>2</sup>
STUDIO				13 m <sup>2</sup>

 LAUNDRY
 1 m²

 KITCHEN
 7 m²

SQ.M

28.82 m<sup>2</sup>

7.93 m<sup>2</sup>

36.75 m<sup>2</sup>

SQ.FT

310.21 ft<sup>2</sup>

85.35 ft<sup>2</sup>

395.57 ft<sup>2</sup>

Disclaimer: 1. All stated dimensions and services whether in relation to the building, common areas or individual units are subject to government and local authority approvals. Final dimensions and services will be stated in your sales and purchase agreement 2. All room dimensions are measured to structural elements and exclude wall finishes and construction tolerances. 3. All dimensions have been provided by our consultant architects. 4. All materials, dimensions and drawings are approximate. Information is subject to change without notice. 5. Actual suite area may vary from the stated area. Drawings are not to scale. The Developer reserves the right to make any revisions whatsoever including for aesthetic purposes.

TYPE - 1

#### FLOOR PLAN

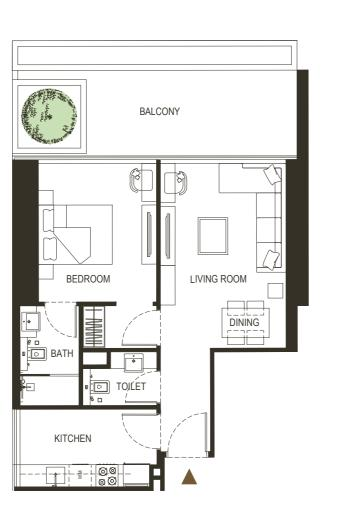
#### 1 BEDROOM

TYPE - 2

#### 1 BEDROOM

AREA		SQ.M	SQ.FT
SI	JITE AREA	56.86 m <sup>2</sup>	612.03 ft <sup>2</sup>
В	ALCONY AREA	21.30 m <sup>2</sup>	229.27 ft <sup>2</sup>
TC	OTAL UNIT AREA	78.16 m <sup>2</sup>	841.30 ft <sup>2</sup>

# FLAT DESIGN COMPONENTS MASTER BATH 5 m² MASTER BEDROOM 15 m² LIVING 17 m² KITCHEN & DINING 8 m² W.C 3 m² CORRIDOR 4 m²

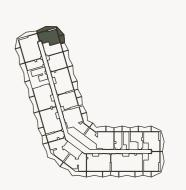






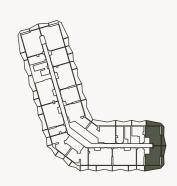


MASTER BATH	4 m <sup>2</sup>
MASTER BEDROOM	15 m²
LIVING	17 m²
KITCHEN & DINING	$8\ m^2$
W.C	$3 \text{ m}^2$
CORRIDOR	4 m <sup>2</sup>



AREA	SQ.M	SQ.FT
SUITE AREA	54.43 m <sup>2</sup>	585.87 ft <sup>2</sup>
BALCONY AREA	27.65 m <sup>2</sup>	297.62 ft <sup>2</sup>
TOTAL UNIT AREA	82.08 m <sup>2</sup>	883.50 ft <sup>2</sup>

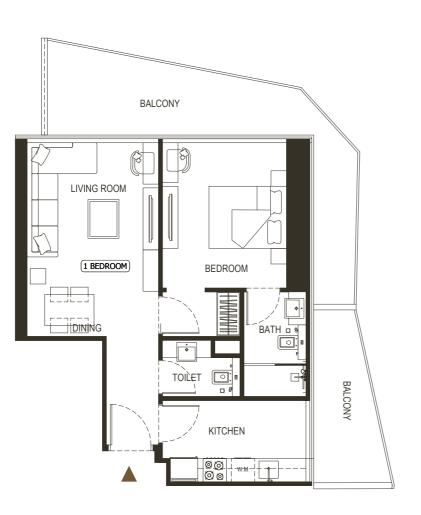
TYPE - 3



AREA	SQ.M	SQ.FT
SUITE AREA	56.87 m <sup>2</sup>	612.14 ft²
BALCONY AREA	28.85 m <sup>2</sup>	310.53 ft <sup>2</sup>
TOTAL UNIT AREA	85.72 m <sup>2</sup>	922.68 ft <sup>2</sup>

#### FLAT DESIGN COMPONENTS

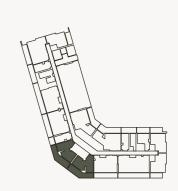
MASTER BATH	4 m²
MASTER BEDROOM	15 m²
LIVING	15 m²
KITCHEN & DINING	8 m <sup>2</sup>
W.C	3 m <sup>2</sup>
CORRIDOR	4 m <sup>2</sup>



Disclaimer: 1. All stated dimensions and services whether in relation to the building, common areas or individual units are subject to government and local authority approvals. Final dimensions and services will be stated in your sales and purchase agreement 2. All room dimensions are measured to structural elements and exclude wall finishes and construction tolerances. 3. All dimensions have been provided by our consultant architects. 4. All materials, dimensions and drawings are approximate. Information is subject to change without notice. 5. Actual suite area may vary from the stated area. Drawings are not to scale. The Developer reserves the right to make any revisions whatsoever including for aesthetic purposes.



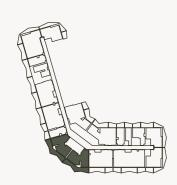
6. Calculation of suite area is measured as the area bounded by the centre line of demising or partition walls separating one unit from another unit, the exterior face of all exterior walls, and the exterior face of the corridor wall enclosing the adjoining unit. 7. Calculation of balcony area is measured as the area bounded by the centre line of demising or partition walls separating one unit from another unit, the outmost face of the enclosing guard and the external face of the adjoining balcony. 8. The units are measured at typical floor in the building. Columns may vary in size depending on the floor level. 9. For each unit type, unit sizes and details might be different and your sales and purchase agreement will contain the actual size of each specific unit.



AREA	SQ.M	SQ.FT
SUITE AREA	61.22 m <sup>2</sup>	658.96 ft <sup>2</sup>
BALCONY AREA	36.70 m <sup>2</sup>	395.03 ft <sup>2</sup>
TOTAL UNIT AREA	97.92 m <sup>2</sup>	1054 ft²

MASTER BATH	5 m <sup>2</sup>
MASTER BEDROOM	17 m²
LIVING	15 m²
KITCHEN & DINING	ll m²
W.C	$3 \text{ m}^2$
CORRIDOR	2 m <sup>2</sup>

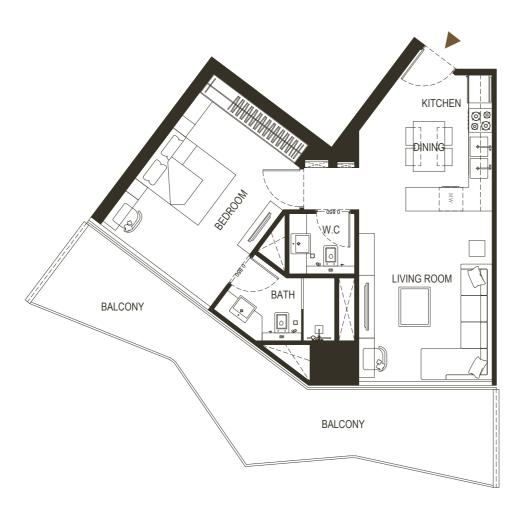
TYPE - 5



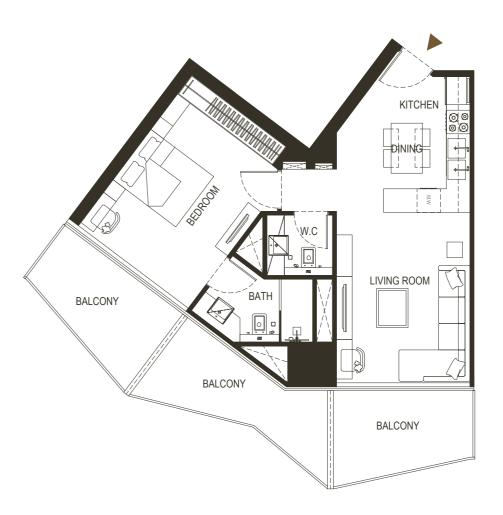
AREA	SQ.M	SQ.FT
SUITE AREA	61.22 m <sup>2</sup>	658.96 ft <sup>2</sup>
BALCONY AREA	25.95 m <sup>2</sup>	279.32 ft <sup>2</sup>
TOTAL UNIT AREA	87.17 m <sup>2</sup>	938.29 ft <sup>2</sup>

#### FLAT DESIGN COMPONENTS

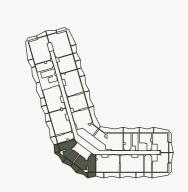
MASTER BATH	5 m <sup>2</sup>
MASTER BEDROOM	17 m²
LIVING	15 m²
KITCHEN & DINING	11 m²
W.C	3 m <sup>2</sup>
CORRIDOR	2 m <sup>2</sup>







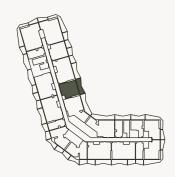
6. Calculation of suite area is measured as the area bounded by the centre line of demising or partition walls separating one unit from another unit, the exterior face of all exterior walls, and the exterior face of the corridor wall enclosing the adjoining unit. 7. Calculation of balcony area is measured as the area bounded by the centre line of demising or partition walls separating one unit from another unit, the outmost face of the enclosing guard and the external face of the adjoining balcony. 8. The units are measured at typical floor in the building. Columns may vary in size depending on the floor level. 9. For each unit type, unit sizes and details might be different and your sales and purchase agreement will contain the actual size of each specific unit.



AREA	SQ.M	SQ.FT
SUITE AREA	61.18 m <sup>2</sup>	658.53 ft <sup>2</sup>
BALCONY AREA	25.46 m <sup>2</sup>	274.04 ft <sup>2</sup>
TOTAL UNIT AREA	86.64 m <sup>2</sup>	932.58 ft <sup>2</sup>

MASTER BATH	5 m <sup>2</sup>
MASTER BEDROOM	17 m²
LIVING	15 m²
KITCHEN & DINING	11 m²
W.C	3 m <sup>2</sup>
CORRIDOR	2 m <sup>2</sup>

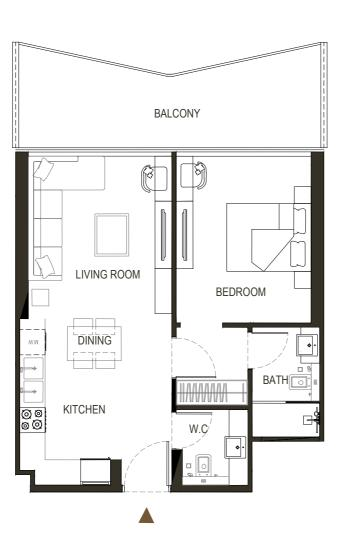
TYPE - 7

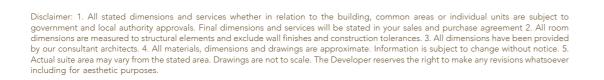


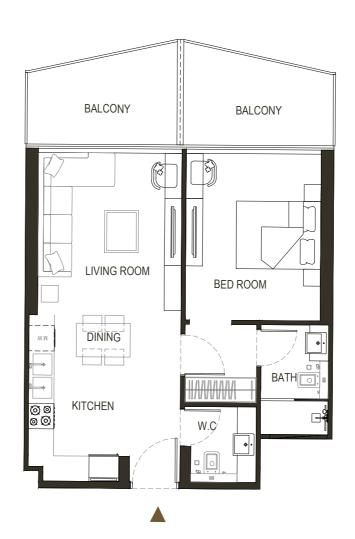
AREA	SQ.M	SQ.FT
SUITE AREA	56.33 m <sup>2</sup>	606.33 ft <sup>2</sup>
BALCONY AREA	15.67 m <sup>2</sup>	168.67 ft <sup>2</sup>
TOTAL UNIT AREA	72 m <sup>2</sup>	775 ft²

#### FLAT DESIGN COMPONENTS

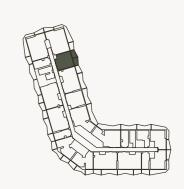
MASTER BATH	4 m <sup>2</sup>
MASTER BEDROOM	16 m²
LIVING	13 m²
KITCHEN & DINING	9 m²
W.C	3 m <sup>2</sup>
CORRIDOR	5 m <sup>2</sup>







6. Calculation of suite area is measured as the area bounded by the centre line of demising or partition walls separating one unit from another unit, the exterior face of all exterior walls, and the exterior face of the corridor wall enclosing the adjoining unit. 7. Calculation of balcony area is measured as the area bounded by the centre line of demising or partition walls separating one unit from another unit, the outmost face of the enclosing guard and the external face of the adjoining balcony. 8. The units are measured at typical floor in the building. Columns may vary in size depending on the floor level. 9. For each unit type, unit sizes and details might be different and your sales and purchase agreement will contain the actual size of each specific unit.



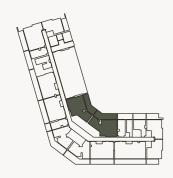
AREA	SQ.M	SQ.FT
SUITE AREA	56.33 m <sup>2</sup>	606.33 ft <sup>2</sup>
BALCONY AREA	15.67 m <sup>2</sup>	168.67 ft <sup>2</sup>
TOTAL UNIT AREA	72 m <sup>2</sup>	775 ft <sup>2</sup>

FLAT DESIGN COMPONENTS		
MASTER BATH	4 m²	
MASTER BEDROOM	16 m²	
LIVING	13 m²	
KITCHEN & DINING	9 m²	
W.C	$3 \text{ m}^2$	

 $5 \text{ m}^2$ 

CORRIDOR

#### TYPE - 1



AREA	SQ.M	SQ.FT
SUITE AREA	85.76 m <sup>2</sup>	923.11 ft²
BALCONY AREA	31.23 m <sup>2</sup>	336.16 ft <sup>2</sup>
TOTAL UNIT AREA	116.99 m <sup>2</sup>	1259.27 ft <sup>2</sup>

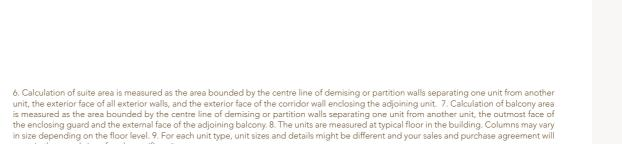
#### FLAT DESIGN COMPONENTS

MASTER BATH	4 m²
MASTER BEDROOM	16 m <sup>2</sup>
LIVING	14 m²
KITCHEN & DINING	12 m <sup>2</sup>
BATH	4 m <sup>2</sup>
BEDROOM	15 m <sup>2</sup>
CORRIDOR	$7\mathrm{m}^2$
W.C	7 m <sup>2</sup>

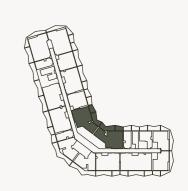








contain the actual size of each specific unit.



AREA	SQ.M	SQ.FT
SUITE AREA	85.57 m <sup>2</sup>	921.07 ft <sup>2</sup>
BALCONY AREA	24.91 m <sup>2</sup>	268.13 ft <sup>2</sup>
TOTAL UNIT AREA	110.48 m <sup>2</sup>	1189.20 ft <sup>2</sup>

MASTER BATH	4 m²
MASTER BEDROOM	16 m²
LIVING	14 m²
KITCHEN & DINING	12 m²
BATH	4 m²
BEDROOM	15 m²
CORRIDOR	7 m²
W.C	7 m²



AREA	SQ.M	SQ.FT
SUITE AREA	85.57 m <sup>2</sup>	921.07 ft <sup>2</sup>
BALCONY AREA	23.39 m <sup>2</sup>	251.77 ft <sup>2</sup>
TOTAL UNIT AREA	108.96 m <sup>2</sup>	1172.84 ft²

#### FLAT DESIGN COMPONENTS

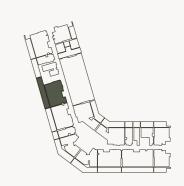
MASTER BATH	4 m²
MASTER BEDROOM	16 m²
LIVING	14 m²
KITCHEN & DINING	12 m²
BATH	4 m²
BEDROOM	15 m²
CORRIDOR	$7~\mathrm{m}^2$
W.C	$7  \text{m}^2$





Disclaimer: 1. All stated dimensions and services whether in relation to the building, common areas or individual units are subject to government and local authority approvals. Final dimensions and services will be stated in your sales and purchase agreement 2. All room dimensions are measured to structural elements and exclude wall finishes and construction tolerances. 3. All dimensions have been provided by our consultant architects. 4. All materials, dimensions and drawings are approximate. Information is subject to change without notice. 5. Actual suite area may vary from the stated area. Drawings are not to scale. The Developer reserves the right to make any revisions whatsoever including for aesthetic purposes.

6. Calculation of suite area is measured as the area bounded by the centre line of demising or partition walls separating one unit from another unit, the exterior face of all exterior walls, and the exterior face of the corridor wall enclosing the adjoining unit. 7. Calculation of balcony area is measured as the area bounded by the centre line of demising or partition walls separating one unit from another unit, the outmost face of the enclosing guard and the external face of the adjoining balcony. 8. The units are measured at typical floor in the building. Columns may vary in size depending on the floor level. 9. For each unit type, unit sizes and details might be different and your sales and purchase agreement will contain the actual size of each specific unit.



AREA	SQ.M	SQ.FT
SUITE AREA	84.31 m <sup>2</sup>	907.50 ft <sup>2</sup>
BALCONY AREA	41.68 m <sup>2</sup>	448.63 ft <sup>2</sup>
TOTAL UNIT AREA	111.82 m²	1203.62 ft <sup>2</sup>

MASTER BATH	$5 \text{ m}^2$
MASTER BEDROOM	19 m²
LIVING	13 m²
KITCHEN & DINING	9 m²
BATH	4 m <sup>2</sup>
BEDROOM	12 m²
CORRIDOR	9 m²
LAUNDRY	1 m²
W.C	$3 \text{ m}^2$

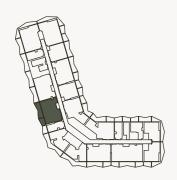
#### FLOOR PLAN

#### 2 BEDROOM

TYPE - 6

#### 2 BEDROOM

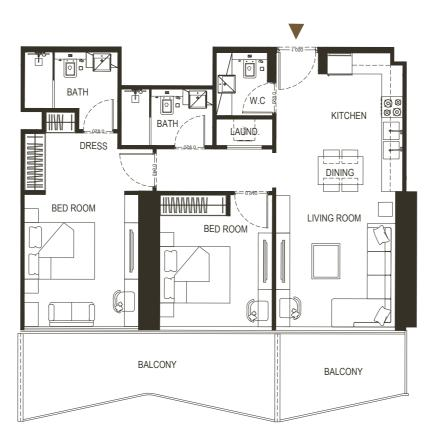
TYPE - 5



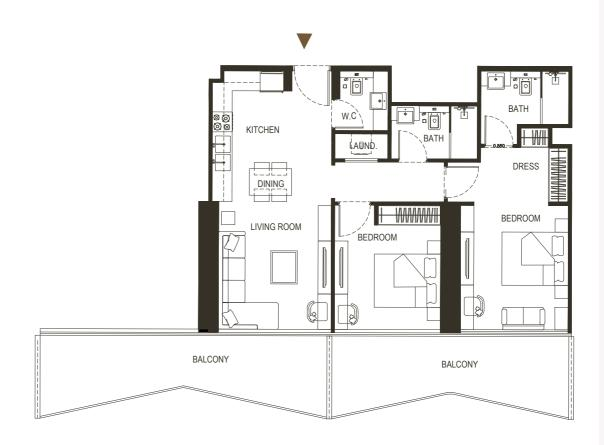
AREA	SQ.M	SQ.FT
SUITE AREA	84.30 m <sup>2</sup>	907.39 ft <sup>2</sup>
BALCONY AREA	23.59 m <sup>2</sup>	253.92 ft <sup>2</sup>
TOTAL UNIT AREA	107.89 m <sup>2</sup>	1161.31 ft²

#### FLAT DESIGN COMPONENTS

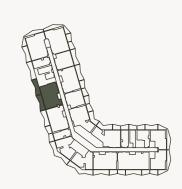
MASTER BATH	5 m²
MASTER BEDROOM	19 m²
LIVING	13 m²
KITCHEN & DINING	9 m²
BATH	4 m²
BEDROOM	12 m²
CORRIDOR	9 m²
LAUNDRY	1 m²
W.C	3 m <sup>2</sup>







6. Calculation of suite area is measured as the area bounded by the centre line of demising or partition walls separating one unit from another unit, the exterior face of all exterior walls, and the exterior face of the corridor wall enclosing the adjoining unit. 7. Calculation of balcony area is measured as the area bounded by the centre line of demising or partition walls separating one unit from another unit, the outmost face of the enclosing guard and the external face of the adjoining balcony. 8. The units are measured at typical floor in the building. Columns may vary in size depending on the floor level. 9. For each unit type, unit sizes and details might be different and your sales and purchase agreement will contain the actual size of each specific unit.



AREA	SQ.M	SQ.FT
SUITE AREA	84.31 m <sup>2</sup>	907.50 ft <sup>2</sup>
BALCONY AREA	32.66 m <sup>2</sup>	351.54 ft <sup>2</sup>
TOTAL UNIT AREA	116.97 m <sup>2</sup>	1259.05 ft <sup>2</sup>

MASTER BATH	5 m <sup>2</sup>
MASTER BEDROOM	19 m²
LIVING	13 m²
KITCHEN & DINING	9 m²
BATH	4 m²
BEDROOM	12 m²
CORRIDOR	9 m <sup>2</sup>
LAUNDRY	1 m²
W.C	$3 \text{ m}^2$

TYPE - 7

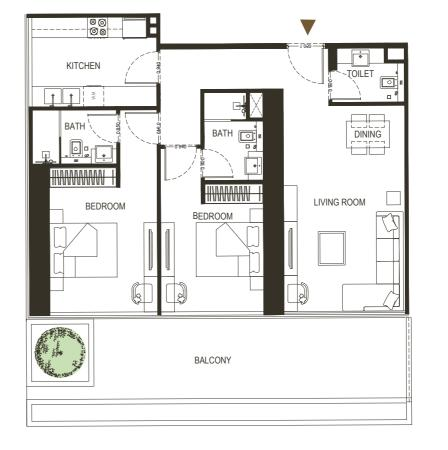


AREA	SQ.M	SQ.FT
SUITE AREA	84.31 m <sup>2</sup>	907.50 ft <sup>2</sup>
BALCONY AREA	32.54m <sup>2</sup>	350.25 ft <sup>2</sup>
TOTAL UNIT AREA	116.85 m <sup>2</sup>	1257.76 ft <sup>2</sup>

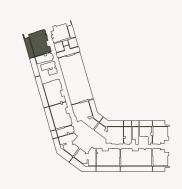
#### FLAT DESIGN COMPONENTS

MASTER BATH	5 m <sup>2</sup>
MASTER BEDROOM	19 m²
LIVING	13 m <sup>2</sup>
KITCHEN & DINING	9 m²
BATH	4 m <sup>2</sup>
BEDROOM	12 m <sup>2</sup>
CORRIDOR	9 m²
LAUNDRY	1 m²
W.C	$3~\mathrm{m}^2$





Disclaimer: 1. All stated dimensions and services whether in relation to the building, common areas or individual units are subject to government and local authority approvals. Final dimensions and services will be stated in your sales and purchase agreement 2. All room dimensions are measured to structural elements and exclude wall finishes and construction tolerances. 3. All dimensions have been provided by our consultant architects. 4. All materials, dimensions and drawings are approximate. Information is subject to change without notice. 5. Actual suite area may vary from the stated area. Drawings are not to scale. The Developer reserves the right to make any revisions whatsoever including for aesthetic purposes.



AREA	SQ.M	SQ.FT
SUITE AREA	85.15 m <sup>2</sup>	916 ft²
BALCONY AREA	28.34 m <sup>2</sup>	305.05 ft <sup>2</sup>
TOTAL UNIT AREA	113.49 m <sup>2</sup>	1221.60 ft <sup>2</sup>

FLAT DESIGN COMPONENTS

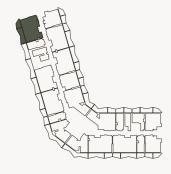
MASTER BATH	5 m²
MASTER BEDROOM	19 m²
LIVING	13 m²
KITCHEN & DINING	9 m²
BATH	4 m²
BEDROOM	12 m²
CORRIDOR	9 m²
LAUNDRY	1 m <sup>2</sup>
W.C	3 m <sup>2</sup>

#### FLOOR PLAN

#### 2 BEDROOM

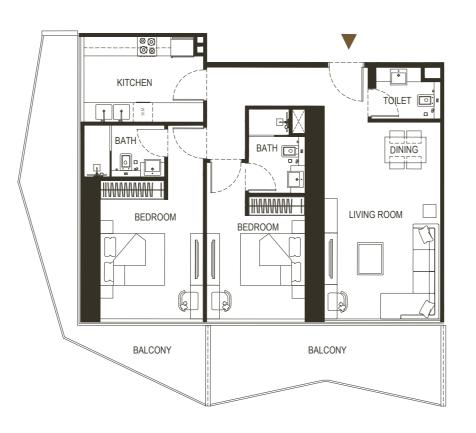
**TYPE - 10** 

## 2 BEDROOM TYPE - 9



AREA	SQ.M	SQ.FT
SUITE AREA	91.53 m <sup>2</sup>	985.22 ft <sup>2</sup>
BALCONY AREA	36.51 m <sup>2</sup>	392.22 ft <sup>2</sup>
TOTAL UNIT AREA	128.04 m <sup>2</sup>	1378.21 ft <sup>2</sup>

FLAT DESIGN COMPONENTS		
MASTER BATH	4 m²	
MASTER BEDROOM	16 m²	
LIVING	23 m <sup>2</sup>	
KITCHEN & DINING	10 m <sup>2</sup>	
BATH	4 m²	
BEDROOM	13 m²	
CORRIDOR	8 m²	
W.C	3 m <sup>2</sup>	







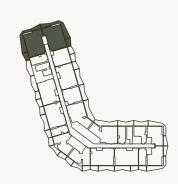
 AREA
 SQ.M
 SQ.FT

 SUITE AREA
 91.80 m²
 988.12 ft²

 BALCONY AREA
 36.68 m²
 394.82 ft²

 TOTAL UNIT AREA
 128.48 m²
 1382.94 ft²

FLAT DESIGN COMPONENTS		
MASTER BATH	4 m <sup>2</sup>	
MASTER BEDROOM	16 m²	
LIVING & DINING	23 m²	
KITCHEN	10 m²	
BATH	4 m <sup>2</sup>	
BEDROOM	13 m²	
CORRIDOR	8 m <sup>2</sup>	
W.C	$3 \text{ m}^2$	



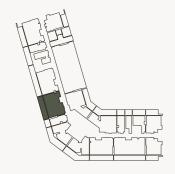
**TYPE - 11** 

#### FLOOR PLAN

#### 2 BEDROOM

**TYPE - 12** 

#### 2 BEDROOM



AREA	SQ.M	SQ.FT
SUITE AREA	84.30 m <sup>2</sup>	907.40 ft <sup>2</sup>
BALCONY AREA	27.52 m <sup>2</sup>	296.22 ft <sup>2</sup>
TOTAL UNIT AREA	111.82 m²	1203.62 ft <sup>2</sup>

#### FLAT DESIGN COMPONENTS

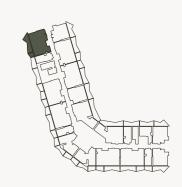
MASTER BATH	5 m <sup>2</sup>
MASTER BEDROOM	19 m²
LIVING	13 m <sup>2</sup>
KITCHEN & DINING	9 m²
BATH	4 m <sup>2</sup>
BEDROOM	12 m <sup>2</sup>
CORRIDOR	9 m²
LAUNDRY	1 m <sup>2</sup>
W.C	3 m <sup>2</sup>







6. Calculation of suite area is measured as the area bounded by the centre line of demising or partition walls separating one unit from another unit, the exterior face of all exterior walls, and the exterior face of the corridor wall enclosing the adjoining unit. 7. Calculation of balcony area is measured as the area bounded by the centre line of demising or partition walls separating one unit from another unit, the outmost face of the enclosing guard and the external face of the adjoining balcony. 8. The units are measured at typical floor in the building. Columns may vary in size depending on the floor level. 9. For each unit type, unit sizes and details might be different and your sales and purchase agreement will contain the actual size of each specific unit.



AREA	SQ.M	SQ.FT
SUITE AREA	84.30 m <sup>2</sup>	907.39 ft <sup>2</sup>
BALCONY AREA	23.53m <sup>2</sup>	253.27 ft <sup>2</sup>
TOTAL UNIT AREA	107.83 m <sup>2</sup>	1160.67 ft <sup>2</sup>

MASTER BATH	5 m²
MASTER BEDROOM	19 m²
LIVING	13 m²
KITCHEN & DINING	9 m²
BATH	4 m²
BEDROOM	12 m <sup>2</sup>
CORRIDOR	9 m²
LAUNDRY	$1\mathrm{m}^2$
W.C	3 m²

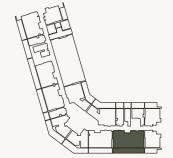
TYPE - 1

**3 BEDROOM** 

#### FLOOR PLAN

#### **3 BEDROOM**

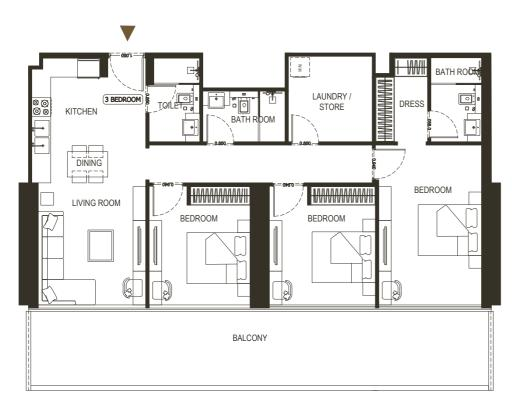
TYPE - 2

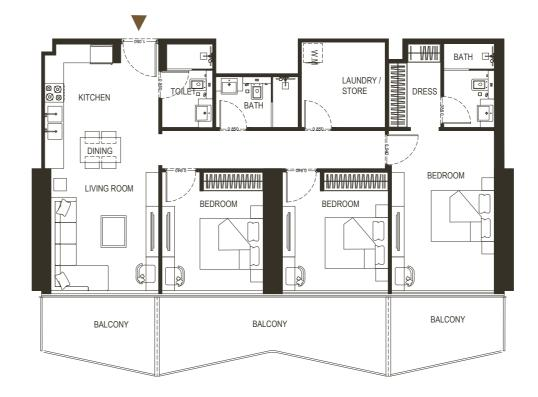


AREA	SQ.M	SQ.FT
SUITE AREA	113.10 m <sup>2</sup>	1217.40 ft <sup>2</sup>
BALCONY AREA	36.31 m <sup>2</sup>	390.84 ft <sup>2</sup>
TOTAL UNIT AREA	149.41 m <sup>2</sup>	1608.24 ft²

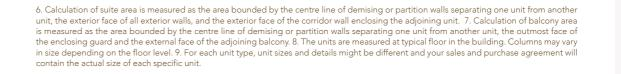
#### FLAT DESIGN COMPONENTS

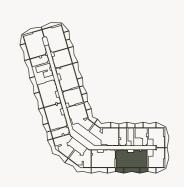
MASTER BATH	4 m <sup>2</sup>
MASTER BEDROOM	21 m²
LIVING	13 m²
KITCHEN & DINING	14 m²
BATH	4 m²
BEDROOM	12 m²
BEDROOM	13 m²
CORRIDOR	9 m²
TOILET	4 m <sup>2</sup>
LAUNDRY / STORE	7 m <sup>2</sup>





Disclaimer: 1. All stated dimensions and services whether in relation to the building, common areas or individual units are subject to government and local authority approvals. Final dimensions and services will be stated in your sales and purchase agreement 2. All room dimensions are measured to structural elements and exclude wall finishes and construction tolerances. 3. All dimensions have been provided by our consultant architects. 4. All materials, dimensions and drawings are approximate. Information is subject to change without notice. 5. Actual suite area may vary from the stated area. Drawings are not to scale. The Developer reserves the right to make any revisions whatsoever including for aesthetic purposes.






.FT
25 ft²
88 ft²
54 ft²

MASTER BATH	4 m <sup>2</sup>
MASTER BEDROOM	21 m²
LIVING	13 m²
KITCHEN & DINING	14 m²
BATH	4 m²
BEDROOM	12 m <sup>2</sup>
BEDROOM	13 m <sup>2</sup>
CORRIDOR	9 m²
TOILET	4 m <sup>2</sup>
LAUNDRY / STORE	7 m <sup>2</sup>

# hoûsebook Real Estate Company since 2012 in the UAE




+971 (4) 412-5000

Affiliate managers



Alevtina Kapustina



Svetlana Guseva

#### Office

Housebook Real Estate LCC

Dubai Marina, office 2502-01, Dubai, UAE

Company license: 1128098

ae.housebook.deals

partner@housebook.ae



